



Construction Update

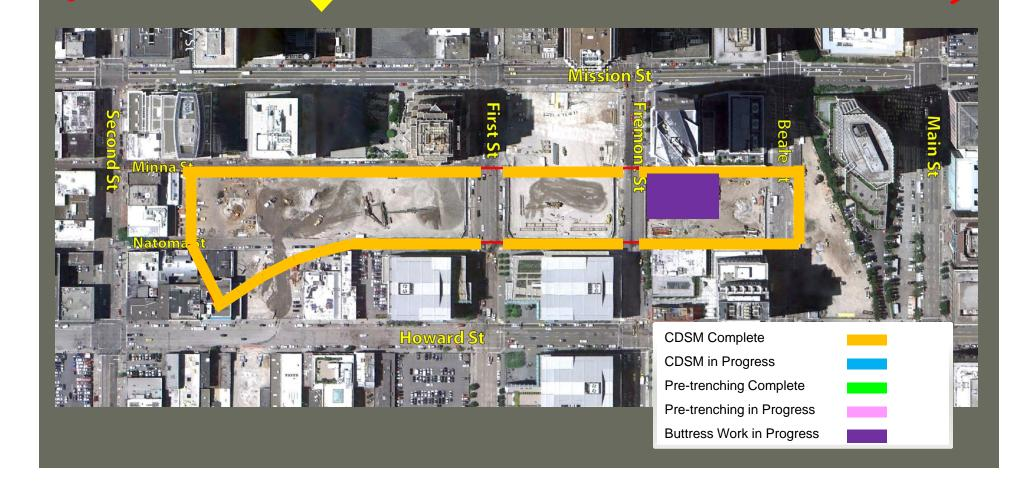
December 8, 2011





BSE Timeline Summary Transbay Transit Center Pre-Trenching CDSM **Shoring Wall** Buttress Construction Construct Traffic Bridges Excavation and Bracing





East Section Progress (Zone 4)

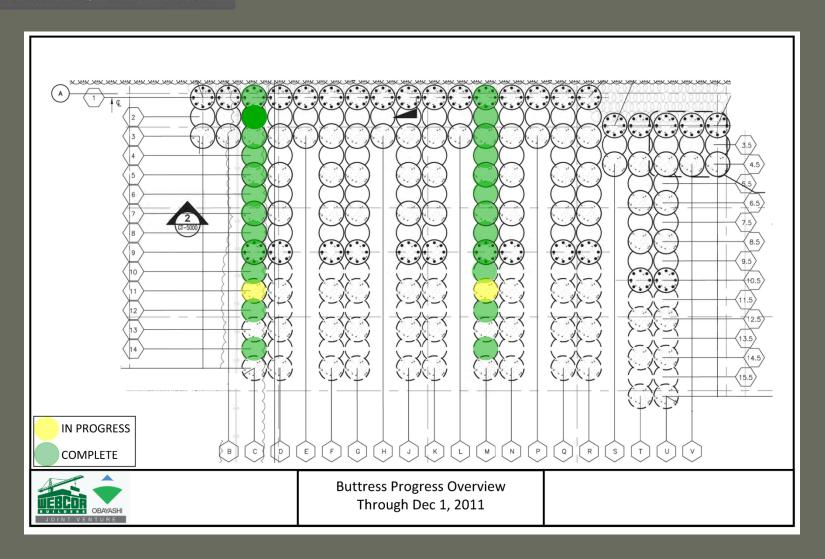


End of October 2011



End of November 2011

Buttress Progress



Buttress Progress






Buttress Progress







Buttress Shaft – Quality Control





Central and West Sections Progress




End of October 2011



End of November 2011



CDSM Operations – The Final Wall Section





CDSM Operations – Equipment Demobilizes

CDSM Rig Demobilization




Re-Exposing Foundations – Zones 1 and 2






Re-Exposing Foundations – Zones 1 and 2





Utility Relocation

Transbay Transit Center



Restoration of Natoma St. at 2nd Street

Potholing for AWSS on Mission Street





Phase II PG&E Infrastructure – First Street






Phase 1 Budget Status

	Baseline	Current		Incurred
Phase 1 Facilities	Budget	Budget	Commitments	to-date
Transit Center Design	\$143,050,012	\$154,869,175	\$110,435,121	\$98,673,855
Transit Center Construction	\$909,661,142	\$913,654,847	\$243,978,514	\$44,507,265
Temporary Terminal	\$25,338,694	\$25,817,656	\$25,742,640	\$25,729,201
Bus Ramps	\$40,187,781	\$49,413,705	\$474,406	\$455,525
Bus Storage	\$22,936,000	\$23,985,000	\$3,992,202	\$2,670,698
Utility Relocation	\$65,584,538	\$30,037,148	\$27,155,482	\$18,221,793
Demolition	\$16,223,430	\$16,975,586	\$15,828,984	\$14,032,264
ROW Acquisition	\$71,858,341	\$71,858,341	\$69,513,952	\$69,513,952
ROW Support	\$5,346,038	\$5,464,239	\$3,450,667	\$3,428,651
Programwide	\$243,570,024	\$254,710,359	\$127,509,613	\$108,993,246
Program Reserve	\$45,244,000	\$42,213,944	\$0	\$0
TOTALS: Phase 1 Program	\$1,589,000,000	\$1,589,000,000	\$628,081,581	\$386,226,450

Phase 1 Program Schedule Status





Bay Area Labor – Trade Packages

To date, Webcor / Obayashi's Trade
 Subcontractors have worked a total of:

157,330 Craft Hours

 To date, Bay Area Labor has contributed 105,124 hours, or 67% of the total Craft Hours.



Bay Area Regional Labor Breakdown

Labor by Area:	November 2011	
Location	Total hours	Hour Percent
East Bay (Alameda, Contra Costa, Solano)	47,931	30%
North Bay (Marin, Napa, Sonoma)	4,193	3%
South Bay (San Mateo, Santa Clara)	14,406	9%
San Francisco	38,594	25%
Other	52,206	33%
Total	157,330	100%



Questions?