



Construction Update

April 12, 2012







Period Summary

- There were no recordable or lost time safety incidents this period.
- There have been over 260,000 craft hours completed to date, over 30,000 completed since last report.
- Contractor completed 14
 buttress shafts this period,
 significantly increasing
 productivity to an average of
 2.8 shafts per week.

- CDSM wall was completed at First Street per schedule in anticipation of the traffic bridge installation on Memorial Day Weekend.
- Completed all pin pile supports in Zones 1 and 2 for Construction Access Trestle Bridge installation.



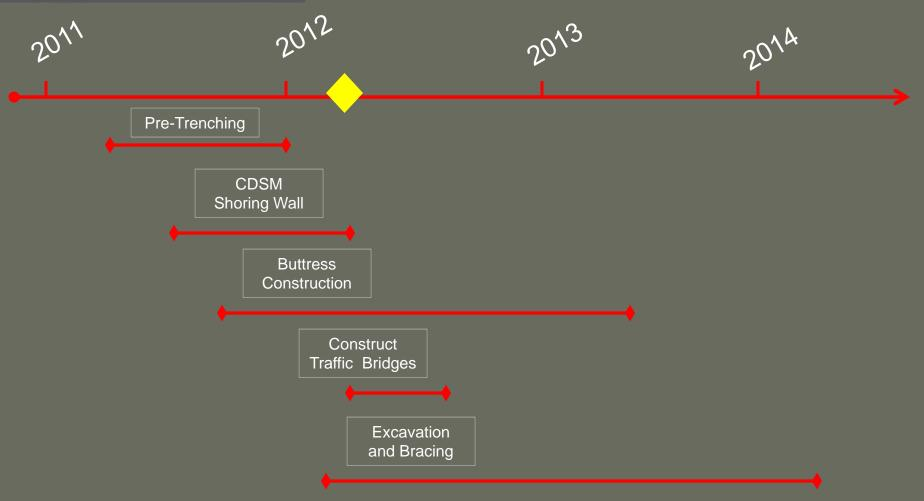
Period Summary

- Started installation in Zone 1 of the pre-loaded cross lot struts used for shoring during excavation.
- The dewatering system in Zones 1 and 2 has been completed and activated.

- PG&E Phase II cutovers have been completed in both First and Fremont Streets.
- Construction began this period on the AWSS (RUP 4.2) work at the intersection of First and Howard Streets.

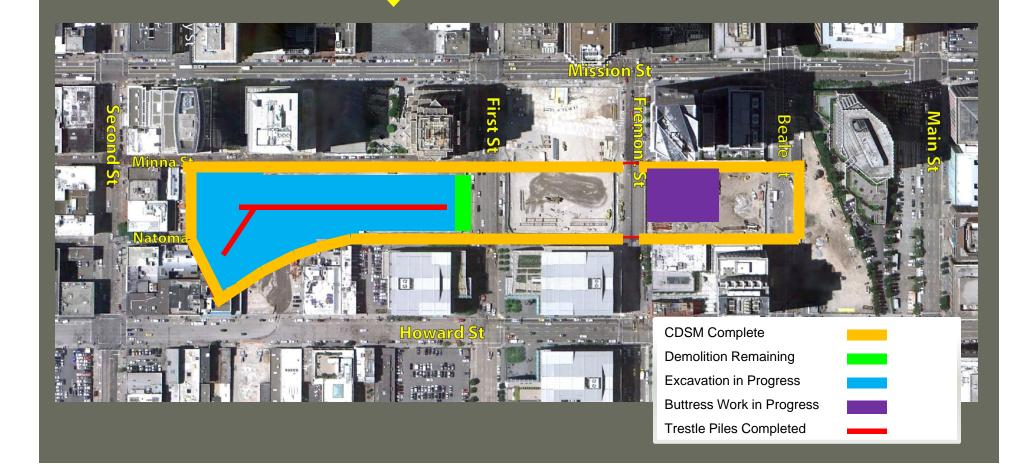


BSE Timeline Summary





April 1, 2012 Site Status



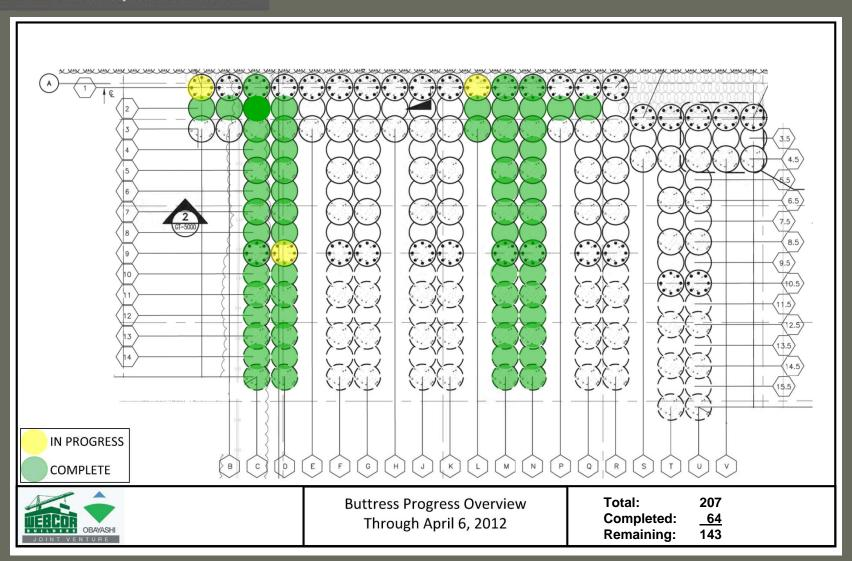
East Section Progress (Zone 4)



End of February 2012




Buttress Progress





Buttress Progress





Central and West Sections Progress




End of February 2012



End of March 2012



Excavation – Zones 1 and 2 Pin Piles Complete





Excavation – Zone 1 Trestle Abutment







Excavation – Zones 1 and 2 Pin Piles / Trestle Bracing







Excavation – Zone 1 Internal Bracing








CDSM Wall Completed at First Street





Utility Relocation - AWSS Work has Begun





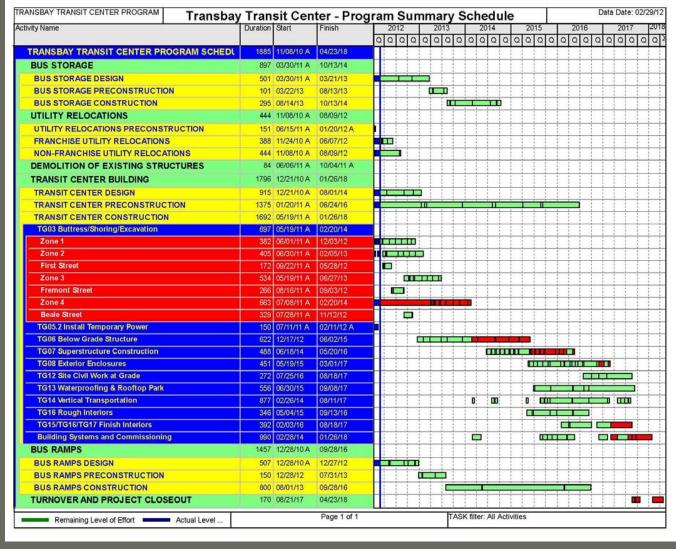


Phase 1 Budget Status

Phase 1	Baseline	Current	Commitments	Incurred to
Budget Item	Budget	Budget		Date
Transit Center Construction	\$909,661,142	\$907,741,581	\$248,795,789	\$76,568,115

Transbay Transit Center

Phase 1 Program Schedule Status





Bay Area Labor – Trade Packages

To date, Webcor / Obayashi's Trade
 Subcontractors have worked a total of:

260,633 Craft Hours

 To date, Bay Area Labor has contributed 168,217 hours, or 65% of the total Craft Hours.



Bay Area Regional Labor Breakdown

Labor by Area:	Through March 2012		
Location	Total hours	Hour Percent	
East Bay (Alameda, Contra Costa, Solano)	73,369	28%	
North Bay (Marin, Napa, Sonoma)	7,378	3%	
South Bay (San Mateo, Santa Clara)	25,325	10%	
San Francisco	62,145	24%	
Other	92,416	35%	
Total	260,633	100%	

Labor Breakdown by Trade through March 2012

	TTC Pr		
Classification	TTC Building	TTC RUP*	Total
Inspectors – Soils / Material Test	31	0	31
Carpenters and Related Trades	4	7	11
Cement Mason	10	1	11
Electrical – Utility Lineman	9	4	13
Electrician	10	2	12
Field Surveyor	12	0	12
Iron Worker	8	5	13
Laborer and Related Trades	242	59	301
Operating Engineer	159	13	172
Pile Drivers	56	0	56
Roofer	0	2	2
Sheet Metal	0	5	5
Teamsters	64	10	74
Tile Setters / Finishers	0	7	7
Totals	605	115	720

^{*} Relocation of Utilities Project

Key Trade Contractor Apprentice Totals To Date

		Total Bodies		
Key Trade Contractor	Craft	Journeymen	Apprentices	Percentage
Balfour Beatty	Laborer	74	10	14%
	Operating Engineer	24	8	33%
	Pile Driver	42	11	26%
Becho	Operating Engineers	36	2	6%
DND	Laborer	22	1	5%
	Operating Engineer	45	4	9%
Phoenix Electric	Electrician	5	1	20%
	Laborer	16	2	13%
M Squared Construction	Laborer	18	4	22%
	Operating Engineer	4	1	25%
Transworld	Carpenter	5	1	20%
Trinet	Laborer	19	4	21%
	Operating Engineer	8	0	0%



Questions?