



Construction Update

May 10, 2012







Period Summary

- There was one recordable incident that occurred on April 21st, stitches, no lost time.
- There have been over 280,000 craft hours completed to date, over 20,000 completed since last report.
- CDSM Wall has been completed around the entire project site.
- Contractor has completed 76
 buttress shafts, a total of 12
 this period. This represents a
 significant increase in
 production, an average of 3
 shafts per week.



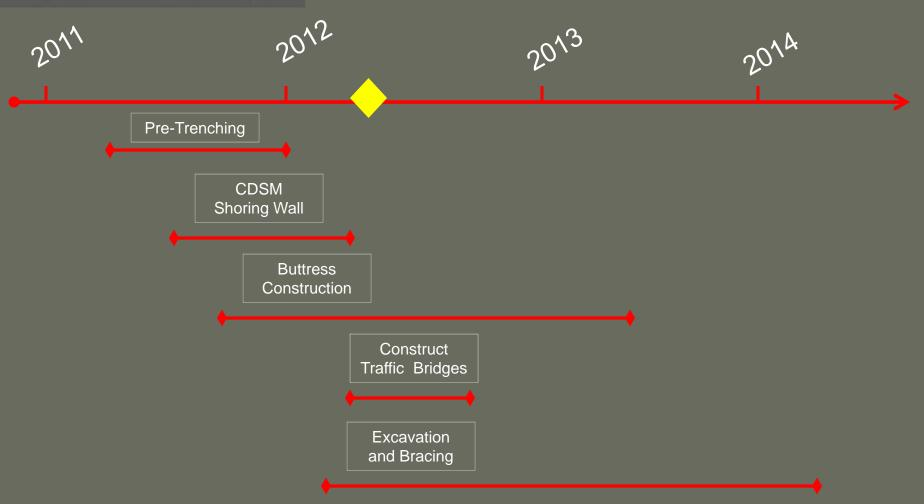
Period Summary

- Continued installation in Zone
 1 of the pre-loaded cross lot
 struts used for shoring during
 excavation.
- The dewatering system in Zones 1 and 2 has been fully activated.

- Began Second Level Down of Excavation in Zone 1.
- Construction continued this period on the AWSS (RUP 4.2) work at the intersection of First and Howard Streets.

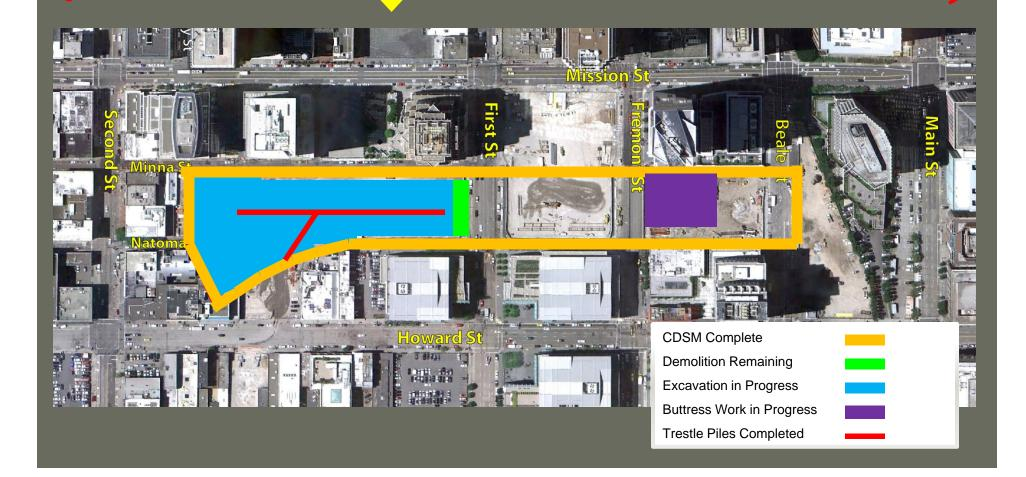


BSE Timeline Summary





May 10, 2012 Site Status



East Section Progress (Zone 4)

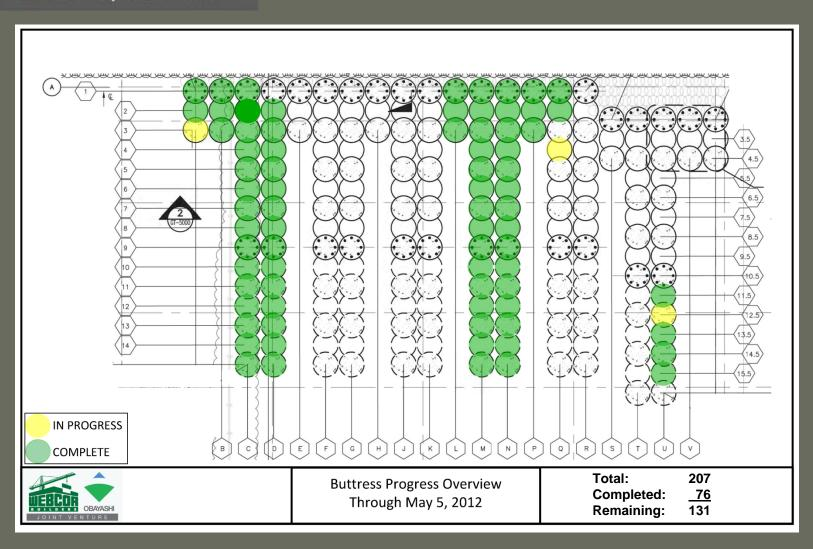




End of March 2012

End of April 2012

Buttress Progress





Buttress Progress





Central and West Sections Progress



End of March 2012



End of April 2012

Transbay Transit Center

Excavation – Zones 1 and 2







Internal Bracing and Excavation – Zone 1







First Street – Bridge Piles









CDSM 100% Complete





Utility Relocation - AWSS Work Continues





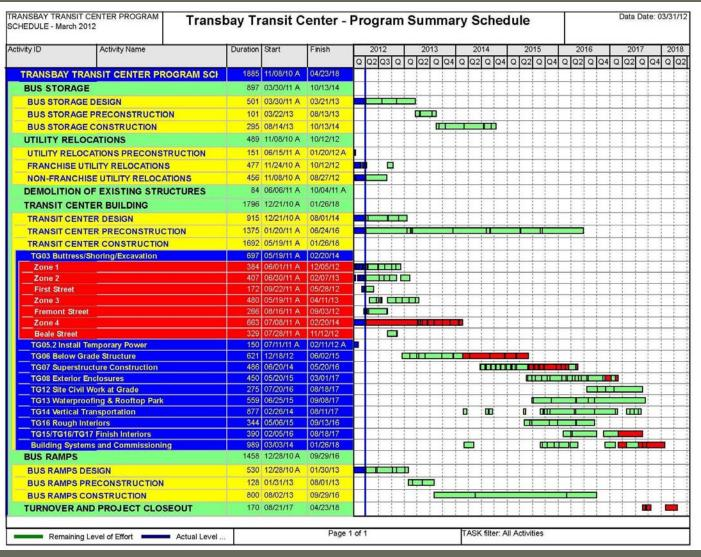


Phase 1 Budget Status

Phase 1 Budget Item	Baseline Budget	Current Budget	Commitments	Incurred to Date
Transit Center Construction	\$909,661,142	\$907,741,581	\$249,341,117	\$85,460,143

Transbay Transit Center

Phase 1 Program Schedule Status





Bay Area Labor – Trade Packages

To date, Webcor / Obayashi's Trade
 Subcontractors have worked a total of:

282,563 Craft Hours

 To date, Bay Area Labor has contributed 180,951 hours, or 64% of the total Craft Hours.



Bay Area Regional Labor Breakdown

Labor by Area	Through April 2012		
Location	Total Hours Completed	Hours Percent	
East Bay (Alameda, Contra Costa, Solano)	79,425	28%	
North Bay (Marin, Napa, Sonoma)	5,375	3%	
South Bay (San Mateo, Santa Clara)	27,681	10%	
San Francisco	65,934	23%	
Other	101,613	36%	
Totals	282,563	100%	

Labor Breakdown by Trade through April 2012

	TTC Pr		
Classification	TTC Building	TTC RUP*	Total
Inspectors – Soils / Material Test	33	0	33
Carpenters and Related Trades	5	7	12
Cement Mason	11	1	12
Electrical – Utility Lineman	9	4	13
Electrician	10	2	12
Field Surveyor	12	0	12
Iron Worker	11	5	16
Laborer and Related Trades	252	59	311
Operating Engineer	172	13	185
Pile Drivers	56	0	56
Roofer	0	2	2
Sheet Metal	0	5	5
Teamsters	69	10	79
Tile Setters / Finishers	0	7	7
Totals	640	115	755

^{*} Relocation of Utilities Project

Key Trade Contractor Apprentice Totals To Date

		Total Bodies		
Key Trade Contractor	Craft	Journeymen	Apprentices	Percentage
Balfour Beatty	Laborer	74	10	14%
	Operating Engineer	24	8	33%
	Pile Driver	42	11	26%
Becho	Operating Engineers	37	6	16%
DND	Laborer	22	1	5%
	Operating Engineer	45	4	9%
Phoenix Electric	Electrician	5	1	20%
	Laborer	16	2	13%
M Squared Construction	Laborer	18	4	22%
	Operating Engineer	4	1	25%
Transworld	Carpenter	5	1	20%
Trinet	Laborer	19	4	21%
	Operating Engineer	8	0	0%



Questions?