



 There were two minor incidents in September. One was a recordable incident involving a lower back muscle strain resulting in restricted duty. The other was a first aid case involving a bruise to the upper torso. Both workers were placing reinforcing steel. There were no lost time incidents this period.

Transbay Transit Center

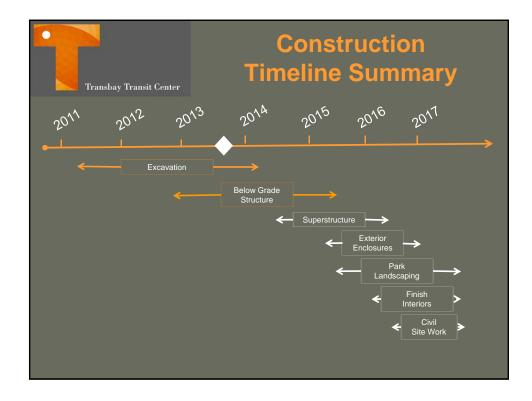
- There have been over 865,000 craft hours completed, excluding demolition, through September 30, 2013. Over 30,000 completed since the last meeting.
- RUP 4.2, the AWSS Work continued this period. Offset fittings required to complete the First Street intersection were received. First Street to be completed and re-paved by mid-October.

Period Summary

Transbay Transit Center

- Overall the excavation work is 87% complete. Bracing installation is complete in Zones 1 and 2; work continues in Zones 3 and 4. In Zone 3 struts are complete at bracing levels A, B and C. At level D bracing is 70%. In Zone 4 struts are complete at bracing levels A and B and15% complete at level C.
- Grounding, Geothermal and Mud Slab installation has caught up with the excavation and is complete through Zones 1, 2 and approximately 60% of Zone 3. Along with micropiles, this work will re-commence in Zones 3 and 4 in the first quarter of 2014.
- Placed two foundation mat slab sections (areas 1 and 3) in Zone 1 this period.

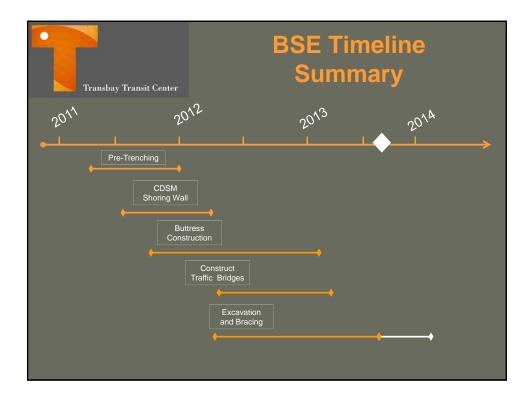
Construction The Next 90 Days Next 30 Days (October) In 60 Days (November) - Complete Zone 3 and 4 Level - Complete demolition of C Bracing. buttress tops through level 4 in Zone 4. Install Beale Street PG&E duct bank under traffic bridge. - Continue to install reinforcing steel, prep and place Start Zone 2 waterproofing Structural Mat Slab sections in and protection slab install. Zone 1 (Area #5) and Zone 2 - Continue to install reinforcing (Areas #9, 10). steel, prep and place - Start foundation walls and re-Structural Mat Slab sections in bracing operation in Zone 1 Zone 1 (Areas #2, 4, 6) and Zone 2 (Areas #7, 8). In 90 Days (December) - Continue Cast Node first - Complete Zone 4 Level D article fabrication. Bracing. - AWSS work to begin at Main and Mission Streets.

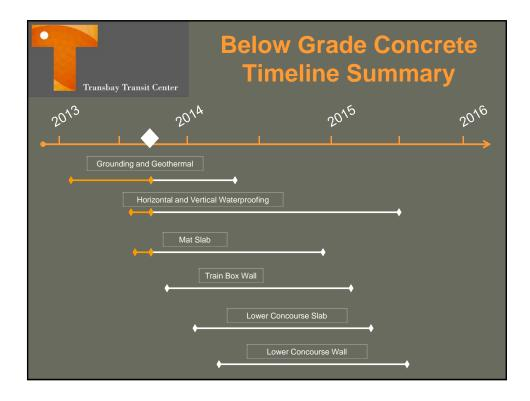


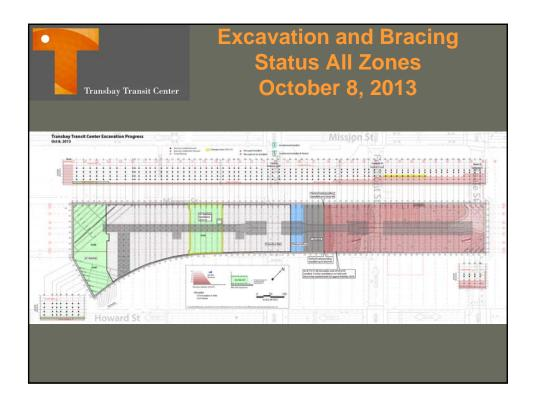
Conci	tructior	Miloo	tonoc
COUP	liuciioi		lones


Key Schedule Dates	Baseline	Sep-13	Float
Complete Utility Relocations	Jul-13	Feb-14	905
Complete First Mat Pour	Jul-13	Sep-13	0
Complete Zone 2 Mat Pour	Aug-13	Nov-13	8
Complete Excavation	Jan-14	Feb-14	45
Complete Zone 1 Concourse Level Deck	Mar-14	Jul-14	16
Begin Steel Erection	Jun-14	Jul-14	0
Complete Steel Superstructure	Nov-15	Nov-15	0
Connect Bus Ramps to Transit Center	May-16	Aug-16	142
Complete Rough Interiors	Aug-16	Jan-17	37
Complete Exterior Curtain Wall	Jan-17	Nov-16	35
Complete Finish Interiors	Jul-17	Aug-17	37
Begin Bus Operations	Oct-17	Oct-17	0
Final Completion	Mar-18	Jan-18	0

Transbay Transit Center


































Transbay Tran	sit Center	Conti	ngeno (\$mil	Cy Ti	rackii	ng
Trend	Design Contingency	Construction Contingency	CM/GC Contingency	Program Reserve	Escalation	Total Contingency & Reserve
Remaining Baseline Budget Amounts (Aug 2013)	\$8.2	\$60.2	\$36.4	\$87.3	\$30.3	\$222.4
Utility Relocation Change Orders						
BSE Change Orders		(\$.13)				
Below Grade Change Orders						
Design Budget Changes						
Total Draws (Sept 13)	\$0	(\$.13)	\$0		\$0	(\$0.13)
Remaining Balances	\$8.2	\$60.1	\$36.4	\$87.3	\$30.3	\$222.3

Bay Area Regional Labor Breakdown

Transbay Transit Center

Labor by Area	Through September 2013		
Location	Total Hours Completed	Hours Percent	
East Bay (Alameda, Contra Costa, Solano)	277,331	32%	
North Bay (Marin, Napa, Sonoma)	27,201	3%	
South Bay (San Mateo, Santa Clara)	83,617	10%	
San Francisco	157,474	18%	
Other*	321,728	37%	
Totals	867,351**	100%	

*Other includes workers from throughout California including the Central Valley as well as workers from out of state who are onsite for specific tasks.

**Total hours are for the Transit Center construction work and do not include the initial Demolition work represented by a total of approximately 55,000 craft hours.

Labor Breakdown by Tr through September 20		
Classification	TTC Building and RUP's*	
Inspectors – Soils / Material Test	40	
Carpenters and Related Trades	47	
Cement Mason	47	
Electrical – Utility Lineman	26	
Electrician	25	
Field Surveyor	26	
Iron Worker	158	
Laborer and Related Trades	523	
Operating Engineer	311	
Pile Drivers	128	
Plumber	13	
Roofer and Waterproofer	25	
Sheet Metal	5	
Teamsters	166	
Tile Setters / Finishers	7	
Water Well Driller	9	
Totals	1,556	

