

CalMod Program EMU Procurement Update

TJPA Board May 14, 2015



Key Discussion Items

- Original Plan
- Alternative Plan
- Two Timeframes
 - 2020 electrified service
 - Future blended service (with level boarding)

Note: Board Workshop May 20 Discussion



Original Plan




Goal: Maximize Caltrain Capacity

- Growing Demand
 - Weekday ridership today: 60,000+
 - Weekday ridership future: 110,000+
- Today
 - 20+ mile trips
 - 95%-125% peak weekday capacity
 - 11% bikes on-board
- Future
 - Share train slots (6 Caltrain / 4 HSR) per hour / direction



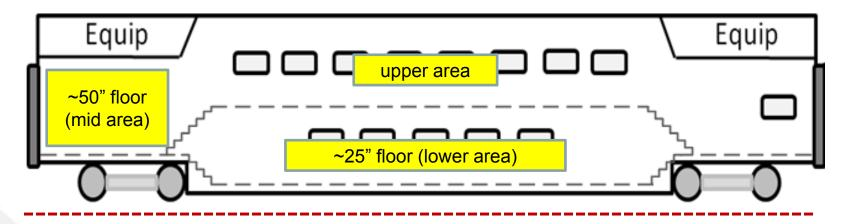
Exceeding Capacity Today








Terminology





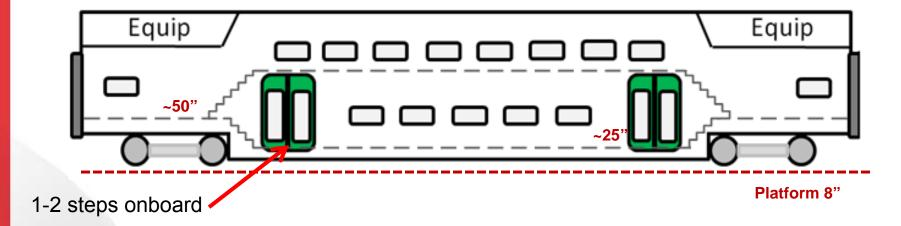


- Caltrain EMU Floor ATOR: 22"- 25" (for this presentation ~25")
- HSR Train Floor ATOR: 48"- 51" (for this presentation ~50")



Original Plan

Timeframe: 2020 Electrified Service




- 2 double doors (located: ~25" floor)
- Passengers step (1-2) from platform
- ADA passengers and bikes located ~25" level
- ADA use mini highs and wayside lifts



Similar to Today's Bombardier











Request for Information

Summer 2014

Attributes	Industry Confirmation
Maximize Capacity	Bi-level (versus single level)
Previously Made	Service proven optionsSaves costs / time
US Regulation Compliance	 ADA Buy America FRA Waiver / Alternative Compliant Vehicles Criteria Meet Caltrain Technical / Quality Standards
Floor Threshold	 2 double doors per car (low level boarding) ~22" to ~25" most common

Note: Anticipate adequate competition for the RFP



Original Plan

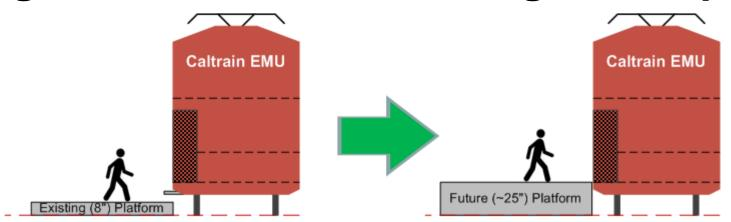
Timeframe: Future Blended (with level boarding)

- 2 3 HSR/Caltrain Stations w/ New Platforms
 - Transbay Transit Center, Millbrae, San Jose Diridon
 - − HSR at ~50"
 - Caltrain at ~25"
- 27 Caltrain Stations with Modified Platforms
 - Level boarding at ~25"
 - Remove / fill-in steps in cars
 - Longer EMU trains and extend platforms

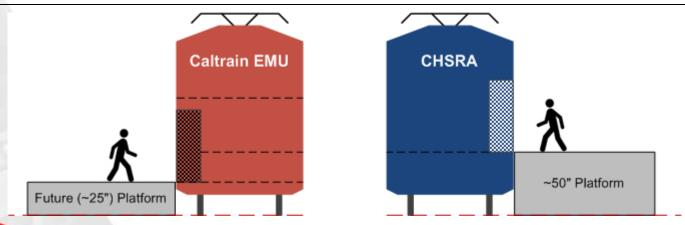




Original Plan: Level Boarding Assumption



Transition level boarding (~25") 27 Caltrain stations





Stakeholder Request for EMU Modification



Request for Vehicle Modification

- HSR vehicles high-door boarding (~50")
- Can Caltrain EMUs be modified to support high door boarding?
- Enables common platforms in future
 - Caltrain & HSR access to all platforms
- Provides system operational flexibility
 - Regular incident recovery
 - Emergency / disaster recovery



Analysis Process

- December 2014 to May 2015
 - Carbuilder interviews w/ HSR
 - Technical analysis w/ HSR
 - Caltrain operational assessment
- May 2015 July 2015
 - Policy discussion / decisions
 - Boards
 - Stakeholders



Car Builder Interviews

- Seven car builders participated
- Proposed modification solutions

1. Cars with more doors

- 2 ~25" double doors and 2 ~50" single/double doors
- Seat loss: 60-100 potential range per 6-car train

2. Cars with traps

- 2 single ~50" doors w/ traps and 2 single ~50" doors
- no seat loss

Positive

- Redesign existing vehicles (not starting from scratch)
- Vehicle delivery (2020 revenue service)
- Competition adequate



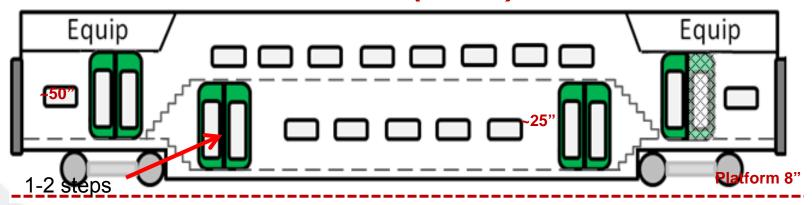
Alternative Plan Caltrain Operations Assessment

Timeframe: 2020 Electrified Service



Alternative Plan A

Cars with More Doors (2020)



- 4 double doors (located: ~25" & ~50"*)
- Passengers / bikes use ~25" doors (1-2 steps)
- ADA location TBD
 - Located at ~50" (use high doors: need high blocks / wayside lift)
 - Located at ~25" (use low doors: need mini high / wayside lift)



Alternative Plan A

Cars with More Doors (2020)



High Block



Mini-High

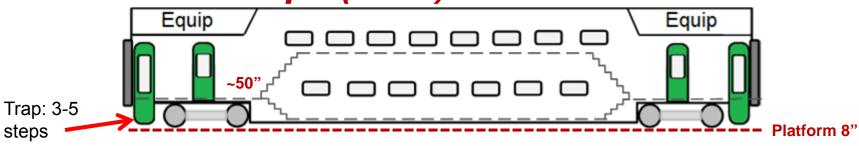


Wayside lift



Alternative Plan B

Cars with Traps (2020)





Open Trap



Close Trap



Single Door w/ Trap



Alternative Plan B

Cars with Traps (2020)

- 2 single doors w/ traps, 2 single doors no trap
 - All doors to ~50" floor
- Single door access (longer dwell)
- Passengers/bikes use 2 single doors w/ traps (3-5 steps)
 - Taller first step or step stool needed
 - Bikes located ~25" level (use additional internal steps down)
- ADA location ~50" level
 - At stations high blocks / wayside lifts
- Automatic / manual traps



Alternative Plan Caltrain Operations Assessment

Timeframe: Future Blended (with level boarding)



Future Scenario 1

Share Platform 2-3 HSR/Caltrain Stations

- Caltrain/ HSR stations level boarding ~50"
- Caltrain stations level boarding ~25"
 - Existing station footprint and visual impact
- Alternative Plan A cars with more doors
 - Continue using both doors
 - Seats cannot be restored
 - Interior lift needed if ADA ~25" level
 - Potential mitigation by car reconfiguration
- Alternative Plan B cars with traps
 - Continue using traps





Future Scenario 2

Shared Platforms All 27 Stations

- Level boarding ~50"
 - Existing station footprint and visual impact
- For Caltrain cars with more doors
 - Seal low doors and use high doors only
 - Interior reconfiguration / restore seats
 - Bike circulation and storage challenge
 - Interior lift needed if ADA ~25" level
 - Potential mitigation by car reconfiguration
- For Caltrain cars with traps
 - Seal traps
 - Bike circulation and storage challenge





Next Steps

- JPB May 20 Workshop
 - Compatible boarding height discussion
 - Seats/Bikes/Bathroom balance
- JPB July Board Action
 - Release EMU RFP
 - Updated Funding Plan / HSR Additional Funding Commitment



Questions

For more information and project updates

website: www.caltrain.com/calmod

email: calmod@caltrain.com