Construction Update

December 2017





Project Overview

Western Zone Grid Line 1-10

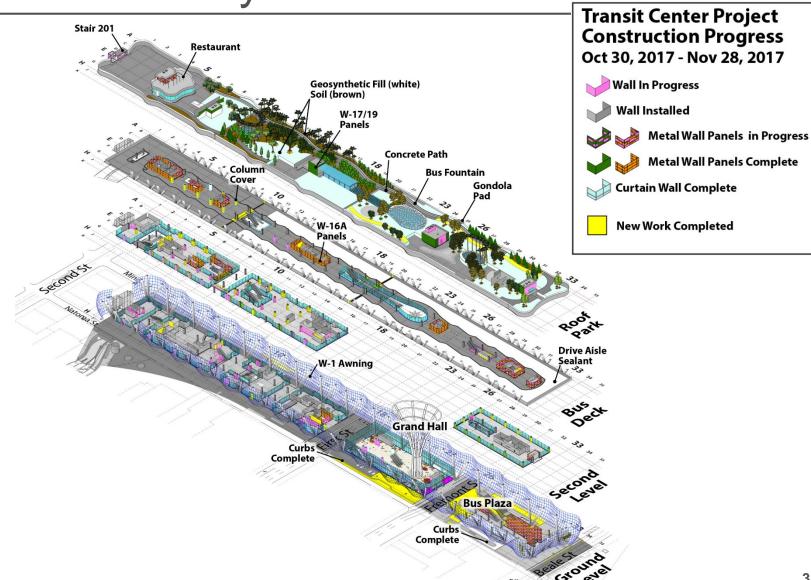
Central Zone Grid Line 10-20

Eastern Zone Grid Line 20-35



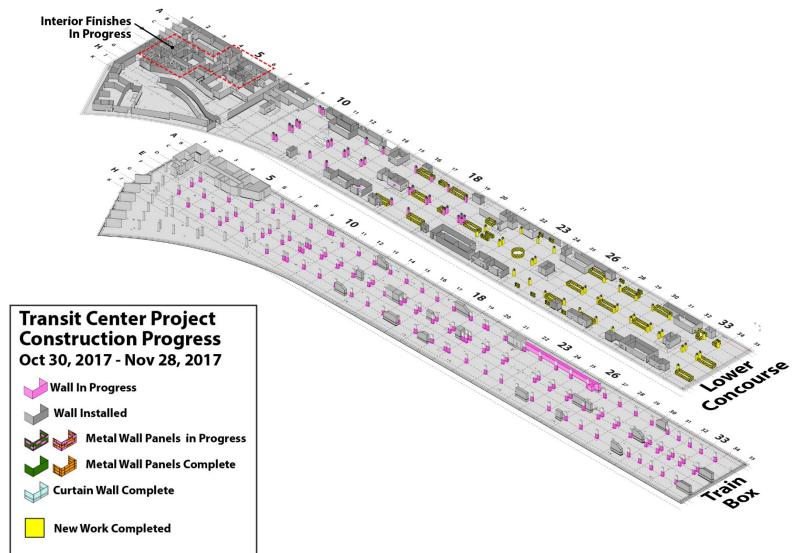


Recent Activity





Recent Activity






Construction Activity

Transit Center – West End (GL1-20)	Transit Center – East End (GL20-35)
-Rooftop Restaurant shell continues.	-Rooftop Gondola now under construction.
-Rooftop landscaping well underway.	-Rooftop landscaping well underway.
-Rooftop granite pathway pavers underway.	-Rooftop granite pathway pavers underway.
-Bus Deck Mechanical, Electrical, Plumbing	-Bus Deck Mechanical, Electrical, Plumbing
underway including hydrotesting.	underway including hydrotesting.
-Bus Deck ceiling drip panels underway.	-Bus Deck ceiling drip panels underway.
-Bus Deck column covers in progress.	-Bus Deck column covers in progress.
-Bus Deck drive aisle coating underway.	-Elevator and Escalators underway.
-Elevators and Escalators underway.	-Grand Hall -Terrazzo 100% complete.
-Ground Level sidewalks and roadways construction – Minna and Natoma.	-MUNI Bus Plaza drive aisle and pedestrian
	islands construction in progress.
 Electrical power cable distribution continues. Electrical conduits continue. 	-Electrical power cable distribution continues. Electrical conduits continue.
-Main Distribution (MDF) and Intermediate	-Main Distribution (MDF) and Intermediate
Distribution Frame (IDF) Rooms underway.	Distribution Frame (IDF) Rooms underway.
-Equipment rooms buildout in progress.	-Equipment rooms buildout in progress.
-Walls gypsum board and painting and	-Walls gypsum board and painting and
Metal wall panels underway.	Metal wall panels underway.



Awning – Architect/Artist Vision versus Construction progress to date





November 27, 2017



Bus Deck Level – Bus Drive Aisle Testing





Bus Deck Level – Bus Drive Aisle Testing

December 7, 2017




MUNI Bus Plaza – Buildout & Testing





Room Readiness

Mail Room 1380 being readied for turnover.





Greyhound Package Area Room 1221 Equipment Delivered.





Utility Construction progress








Rooftop Park Gondola - Drive Assembly saddles and Rooftop tension frame





Bus Ramp and Cable Stay Bridge







Bus Storage Facility

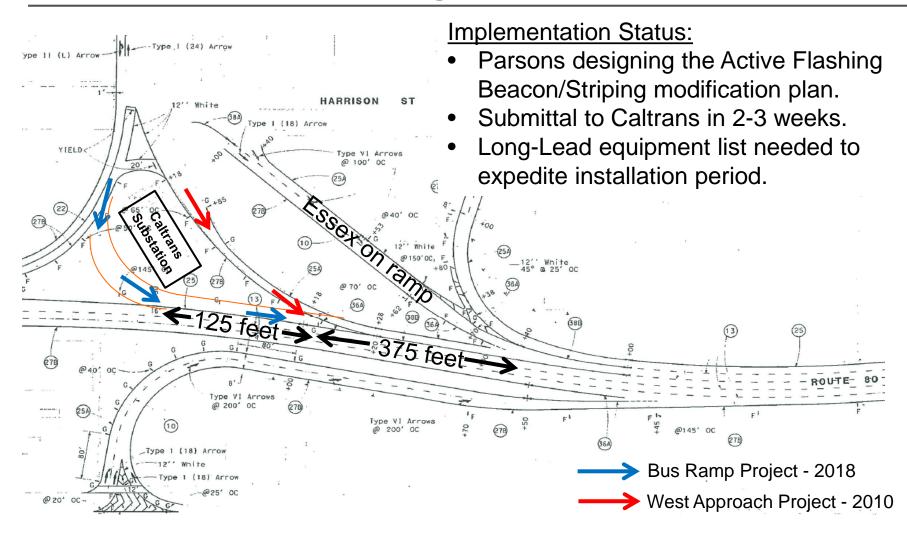
Construction Progress

- Excavation/grading ongoing.
- Underground Utilities in progress.
- Retaining Wall Rebar & concrete pours ongoing.
- Bridge stem & soffit poured
 December 4th.
- Upcoming bridge deck pour on December 21st.
- 2nd street closed for nighttime pour.





Bus On-Ramp Merge





Safety and Labor Statistics

Recordable & Lost Time Incidents:

Recordable Incidents this period November 2017:		Lost Time Incidents this period November 2017:	0
Total Recordable Incidents -Year 2017:	11	Total Lost Time Incidents - Year 2017:	3

WOJV Average Annual Recordable Incident Rate 2011 Through 2016	2.99	WOJV Average Annual Lost Time Incident Rate 2011 Through 2016:	0.33
Nat'l/ State Annual Average Recordable Incident Rate- Public Works 2011 Through 2016:	2.90	Nat'l/ State Annual Average Lost Time Incident Rate 2011 Through 2016:	1.36

Craft Hours:

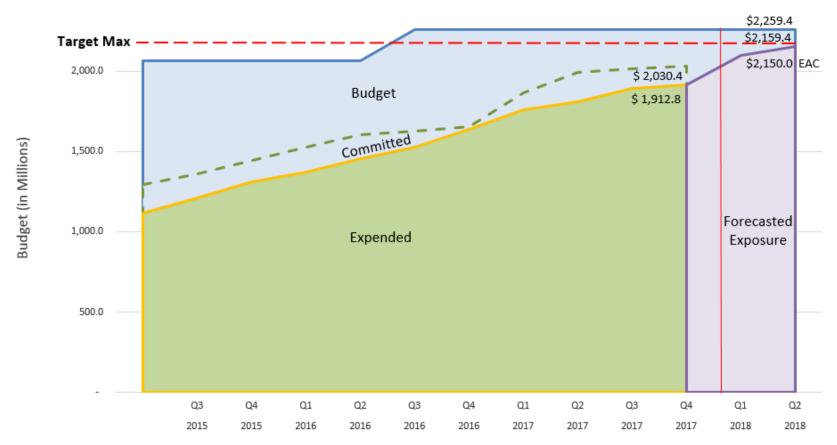
Total Transit Center Craft Hours 2011 - YTD 2017 :		Total Transit Center Craft Hours YTD 2017 :
4,329,369	120,687	1,483,454



Budget

Phase 1 Transbay Transit Center Program

Data thru: October '17





85% Program Budget 98% Contract Time

Contingency Cost

Contingency Tracking (\$millions)

	Construction Contingency	CM/GC Contingency	Program Reserve	Total Contingency & Reserve
Baseline Budget Amounts	\$61.8	\$32.5	\$116.9	\$211.3
Contingency Usage Through Oct 2017	(\$31.6)	(\$4.0)	\$1.1	(\$34.5)
Remaining Baseline Budget Amounts (Oct 2017)	\$30.2	\$28.5	\$118.0	\$176.7
Total Draws/Adds November 2017	(\$8.4)	(\$0.1)	(\$0.0)	(\$8.5)
Remaining Balances	\$21.8	\$28.4	\$118.0	\$168.2

Uses of Contingency this period

Structural Steel revisions due to W Systems, Temporary Facilities additional scope, Plumbing Vent changes, ASI 141 added scope to Metal Panels.

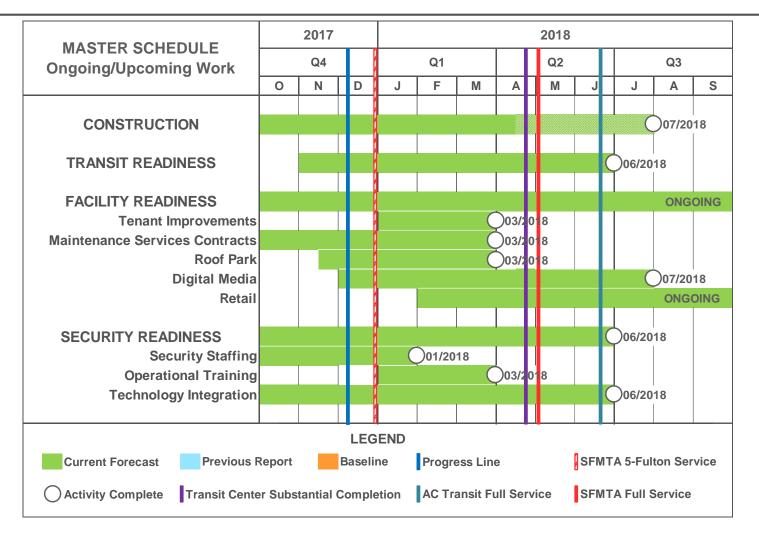
Forecasted Contingency Use

CM/GC: \$0.4

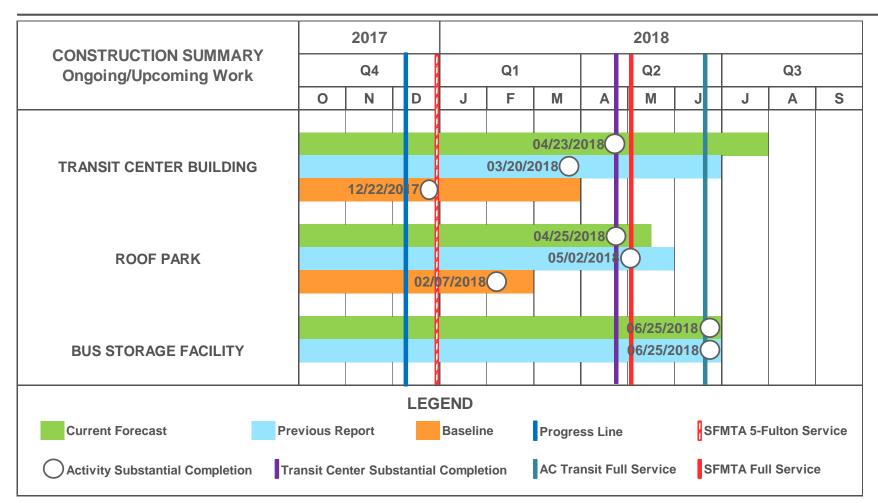
Construction: \$0.5

Program Reserve: \$25.0

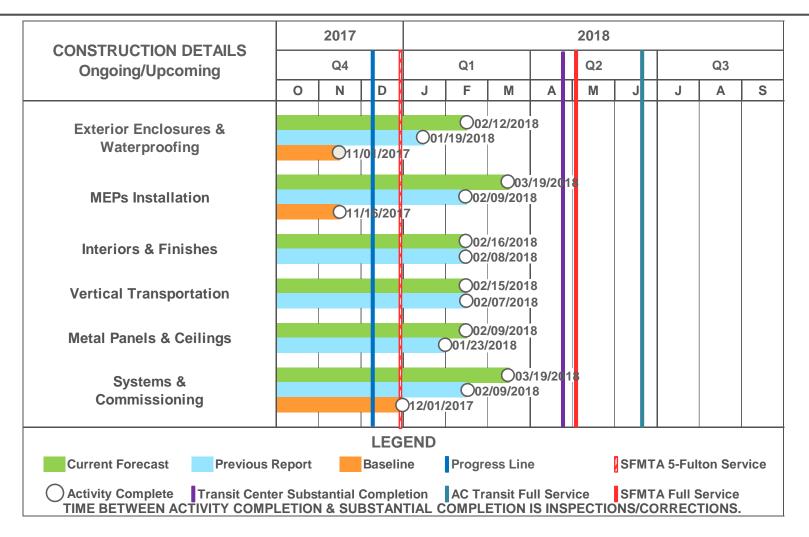




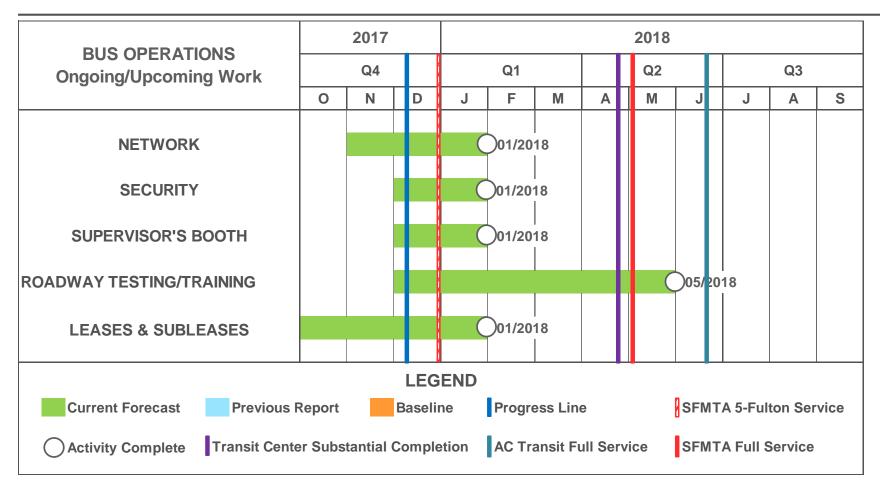




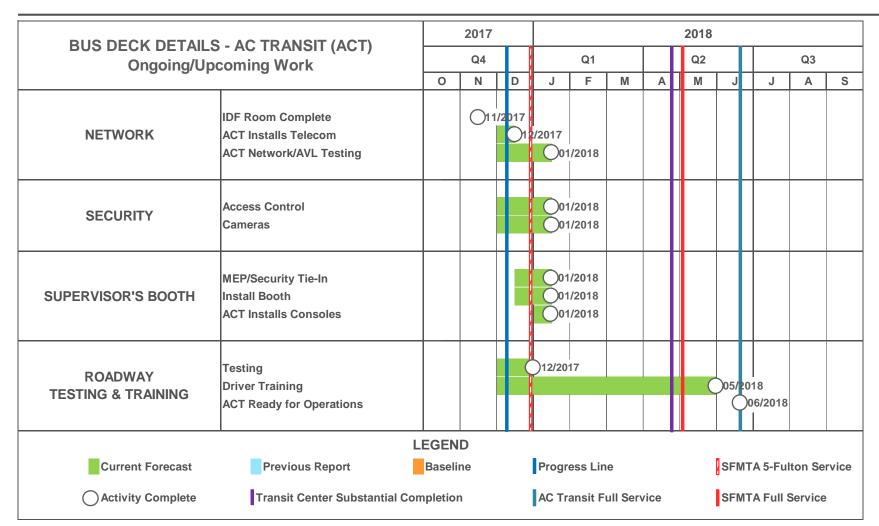




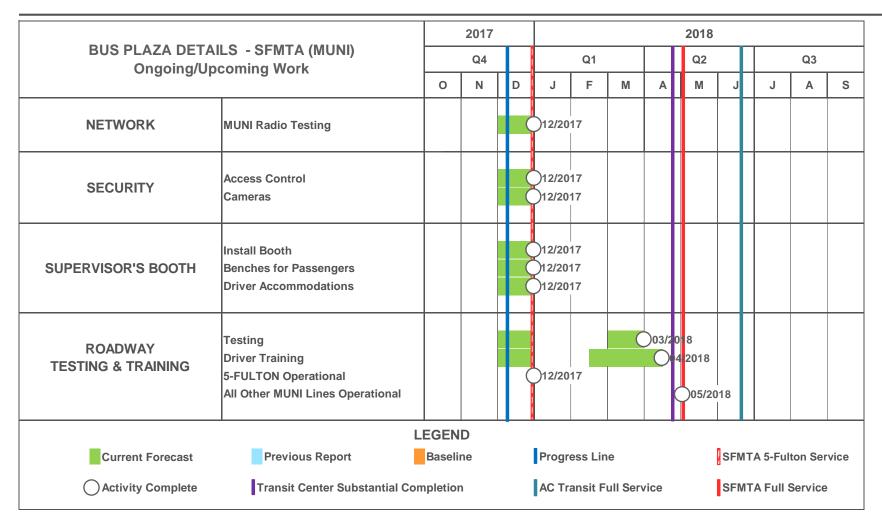






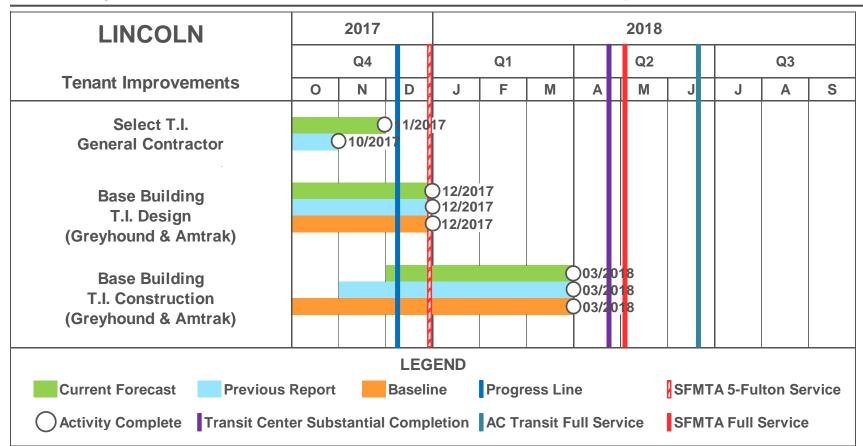






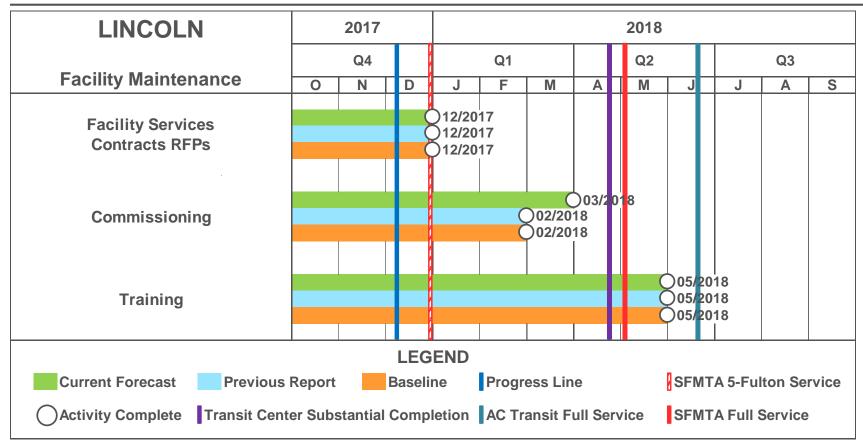


Facility Readiness – Lincoln Tenant Improvements



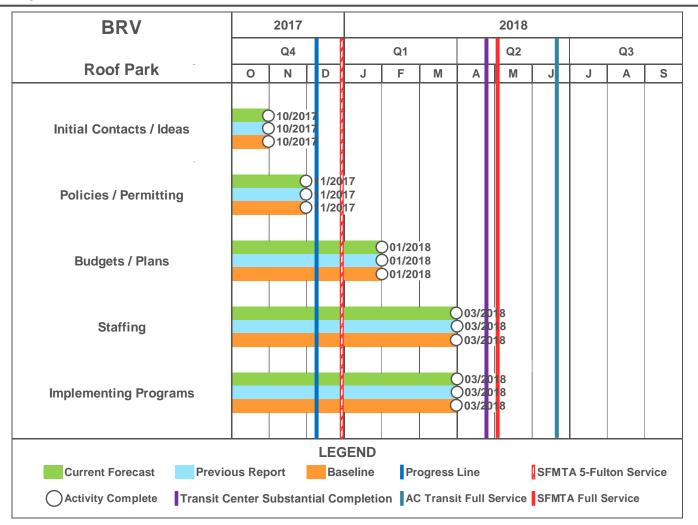


Facility Readiness – Lincoln Facility Maintenance



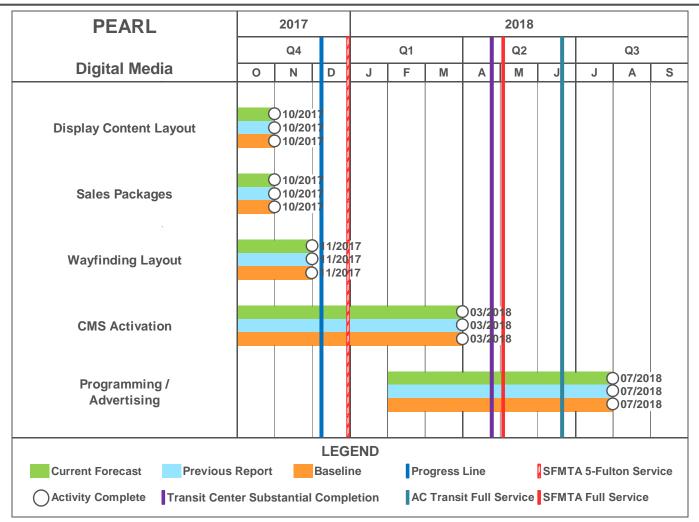


Facility Readiness – BRV Roof Park



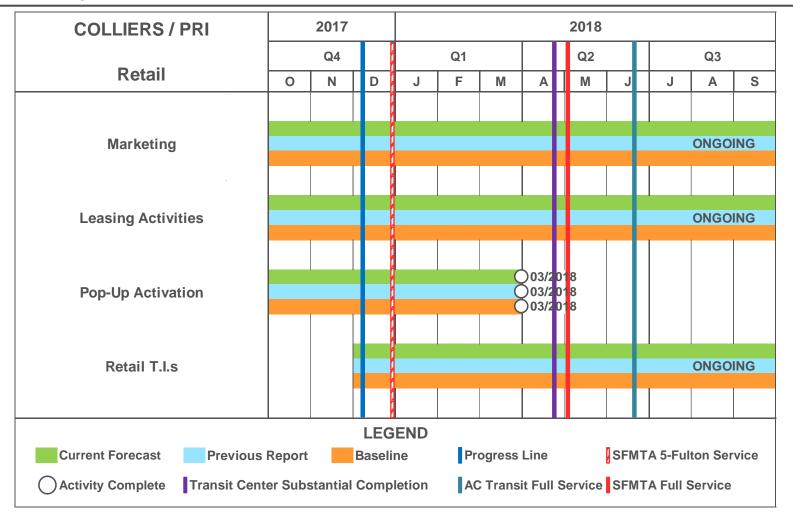


Facility Readiness – Pearl Digital Media



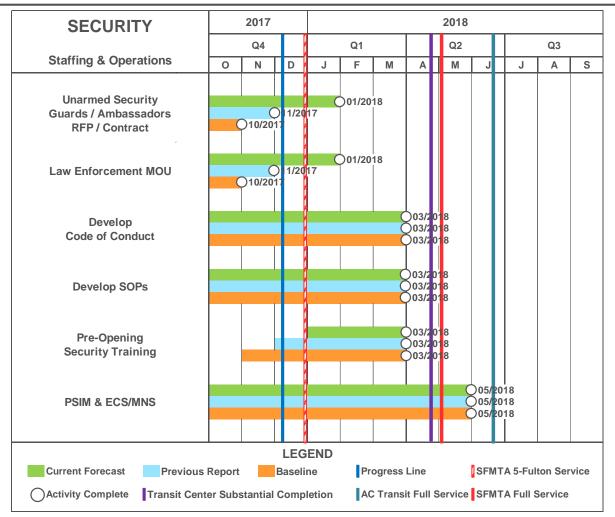


Facility Readiness – Colliers / PRI Retail





Facility Readiness - Security





Risks

Schedule

Schedule Milestones generally held in past month. Schedule remains about 12 weeks beyond contractual Substantial Completion.

Challenged Activities include:

- Electrical Subcontract Production Rates in both Normal Voltage and Low Voltage Distribution is single largest obstacle to completion.
- Fabrication and Installation of Column Covers as well as E2 Pylons at Roof Park level have slipped in the previous reporting period and are of greater concern, but continuously trying to identify workarounds to support the schedule.
- 3. Activity focus on Muni Bus Plaza better ensuring Public Transit Operations beginning December 2017.
- 4. Concentration of work at Grand Hall and Bus Deck continues to support Bus Deck operations by March 2018.



Risks

Schedule

WOJV Mitigation Strategy Update:

- 1. Targeted Shift Work and Overtime for Critical Trades.
- 2. Increased Supplementation of Electrical Work.
- 3. Scope Shift Between Subcontractors for Site Concrete.
- 4. Possible Future Supplementation for Column Covers.
- 5. Possible Future Supplementation for Interior Finishes.





Questions?

