Construction Update

March 2018






Project Overview

Western Zone Grid Line 1-10

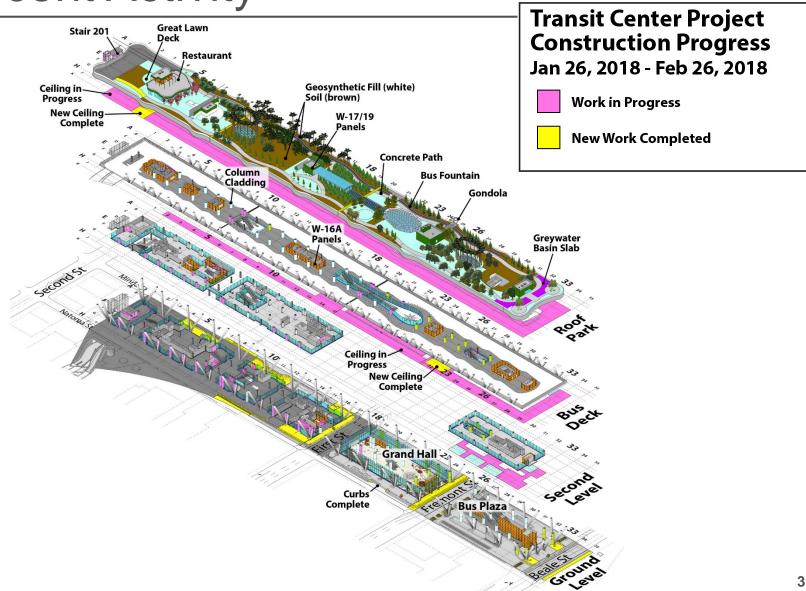
Central Zone Grid Line 10-20

Eastern Zone Grid Line 20-35

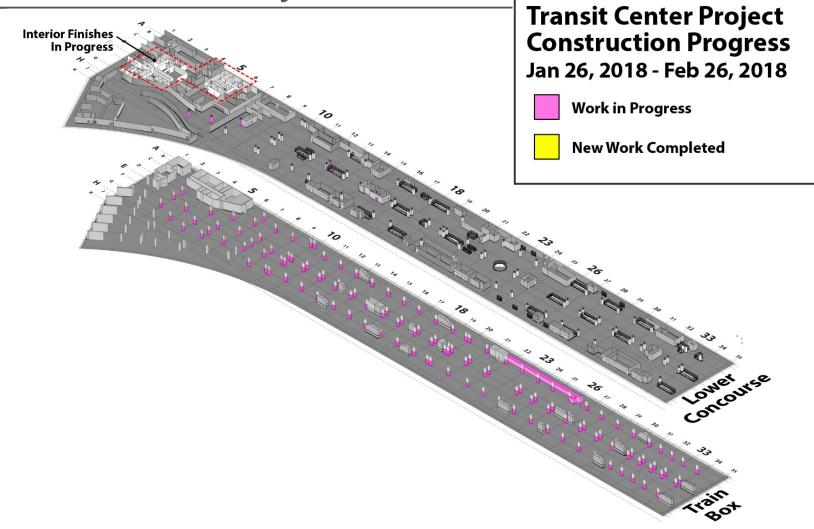




Recent Activity



Recent Activity





Construction Activity

Transit Center – West End (GL1-20) -Roof Amphitheatre construction underway. -Rooftop landscaping small plants progress. --Escalator canopy glass panels completed.

- -Bus Deck Mechanical, Electrical, Plumbing near completion- <u>including hydrotesting.</u>
- -Bus Deck column covers <u>now complete</u>.
- -Bus Deck ceiling framing and fans in progress at passenger island.
- -Bus Deck Metal wall panels <u>now complete</u>.
- -Elevators and Escalators underway.
- -Ground Level sidewalks and roadway construction of Minna and Natoma.
- -Electrical conduits and power cable distribution continues.
- -Main Distribution (MDF) and Intermediate Distribution Frame (IDF) Rooms underway.
- -Equipment rooms buildout in progress.

Transit Center – East End (GL20-35)

- -Rooftop landscaping well underway.
- -Rooftop wetlands basin ready for planting.
- -Elevators and Escalators underway.
- -Bus Deck Mechanical, Electrical, Plumbing near completion <u>including hydrotesting.</u>
- -Bus Deck column covers in progress.
- -Bus Deck ceiling framing and fans in progress at passenger island.
- -Bus Deck Metal wall panels in progress.
- -Grand Hall sidewalks and roadways reconstruction of Natoma in progress.
- -MUNI Bus Plaza drive aisle and pedestrian islands construction in progress.
- -Electrical conduits and power cable distribution continues.
- -Main Distribution (MDF) and Intermediate Distribution Frame (IDF) Rooms underway.
- -Equipment rooms buildout in progress.



Rooftop Park –Landscaping






Rooftop Park -Landscaping





Rooftop Park -Landscaping



Bus Jet Fountain progress





Bus Deck - Drive Aisle ceiling and wall panels installed – Western Zone





Bus Deck – Operator testing ongoing






AC Transit Bus Testing – including deployment of ADA ramps.

Construction progress – Central Zone


Natoma Street sidewalk, curb and gutter replacement- before and after.






Overhead progress – Cross Streets

Metal ceiling panel install at Fremont street.



OCS Poles and Traffic Signal Poles:


- -Mission Street is complete and rewiring in progress.
- -Fremont, First, Beale and Howard Streets are 90% complete.





Construction progress –Eastern Zone

Muni Bus Plaza – South side progress





Muni Bus Plaza and Fremont Street storm drain connections



MUNI Bus Plaza - Operation





Fulton #5 Operating from the Muni plaza since December 26th.

System Start-Up and Testing in progress





Tenant Improvement Construction planning

Webcor Priority Room turnover to Lincoln Properties:

- Transit Center Mail Room #1380- Ground level.
- Greyhound Package Area Room #1221- Ground level.
- Greyhound [Amtrak]
 Passenger Waiting Area
 Room# 02220 Level 2.
- Greyhound Passenger
 Service Room #3228 Bus
 Deck level.
- Office Space TJPA Offices Room # 02620- Level 2.

Lincoln Properties Room Buildout – Design Build:

- Architect is coordinating with Contractors for Design Build of HVAC and room buildout. MEP and architectural drawings to come.
- Room Turnover Work completion list and Punchlist coordination between Turner SPD and Webcor-Obayashi and Architects in progress.
- Outreach to SF Building Trades Council per PLA Project Labor Agreement completed.



Bus Storage Facility

Construction Progress

- Sound wall (noise attenuation) construction continues.
- Retaining Wall Rebar & concrete ongoing – 90% complete.
- MSE Mechanically Stabilized Earth walls in progress.
- Modular AC Transit
 Administration Building is under fabrication.

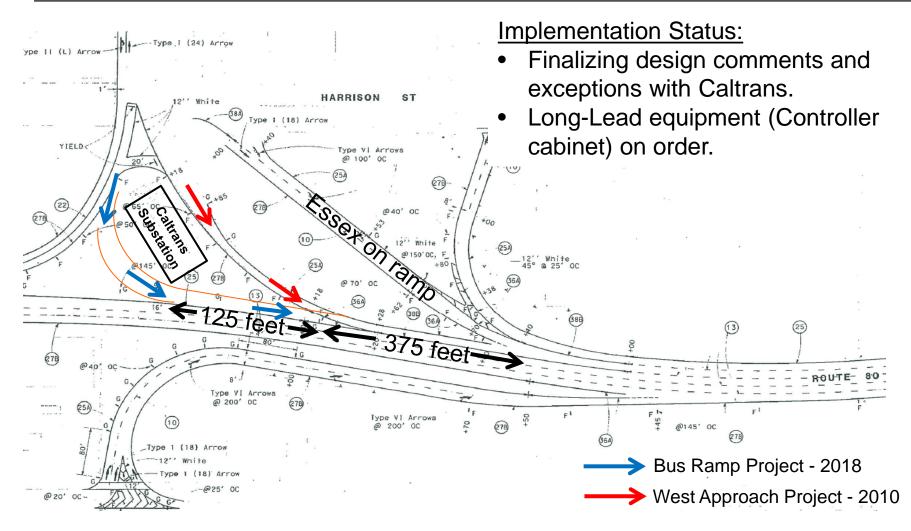








Bus On-Ramp Merge





Safety and Labor Statistics

Recordable & Lost Time Incidents:

WOJV Recordable Incidents this period February 2018:		WOJV Lost Time Incidents this period February 2018:	0
Total Recordable Incidents -Year 2018	0	Total Lost Time Incidents - Year 2018	0

WOJV Average Annual Recordable Incident Rate 2011 Through 2016	2.99	WOJV Average Annual Lost Time Incident Rate 2011 Through 2016:	0.33
Nat'l/ State Annual Average Recordable Incident Rate- Public Works 2011 Through 2016:	2.90	Nat'l/ State Annual Average Lost Time Incident Rate 2011 Through 2016:	1.36

Craft Hours:

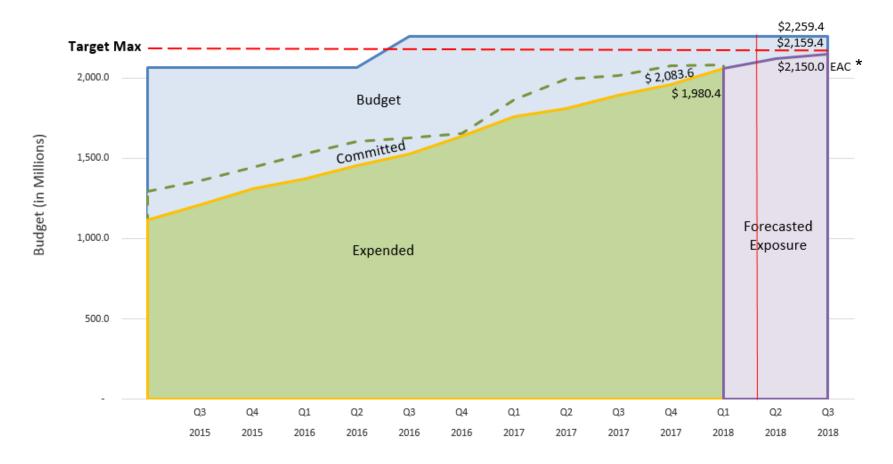
Total Transit Center Craft Hours 2011 - YTD 2018 :		Total Transit Center Craft Hours YTD 2018 :
4,747,947	164,145	265,637



Budget

Phase 1 - Transbay Program

Data thru: January '18





88% Program Budget

Contingency Cost

Contingency Tracking (\$millions)

	Construction Contingency	CM/GC Contingency	Program Reserve	Total Contingency & Reserve
Baseline Budget Amounts	\$61.8	\$32.5	\$117.0	\$211.3
Contingency Usage Through Jan 2018	(\$42.8)	(\$4.6)	(\$24.0)	(\$71.4)
Remaining Baseline Budget Amounts (Dec 2017)	\$19.0	\$27.9	\$93.0	\$139.9
Total Draws/Adds February 2018	(\$2.8)	(\$0.9)	(\$2.2)	(\$5.9)
Remaining Balances	\$16.2	\$27.0	\$90.8*	\$134.0

Uses of Contingency this period

Transit Center Building: ERRCS survivability, consolidated change requests, revisions to W systems, final closeout of TG3.0, Bus Ramp: modifications to Caltrans substation lot, Utility Relocation: OCS Fiberglass Panels at MUNI Bus Plaza; draw from program reserve for legal expenses. Bus Storage: off-haul/disposal price and quantity adjustment,

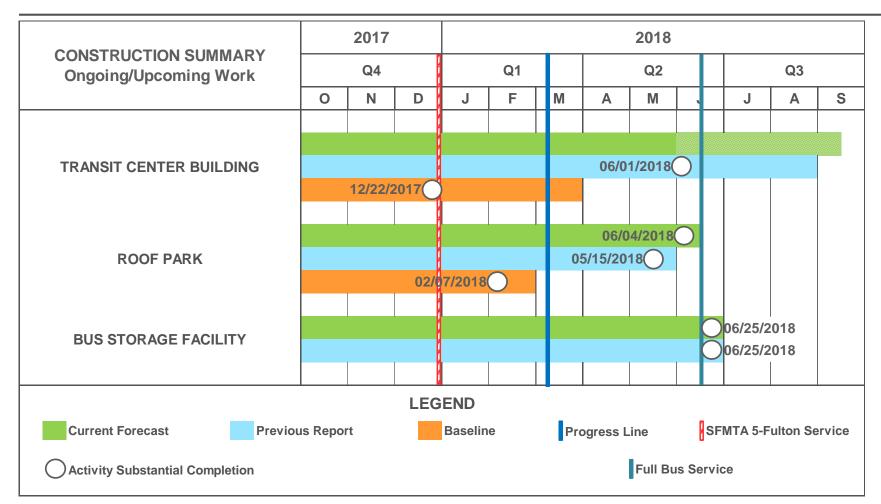
Forecasted Contingency Use

CM/GC: \$0.9M Construction: \$2.2M Program Reserve: \$0.0



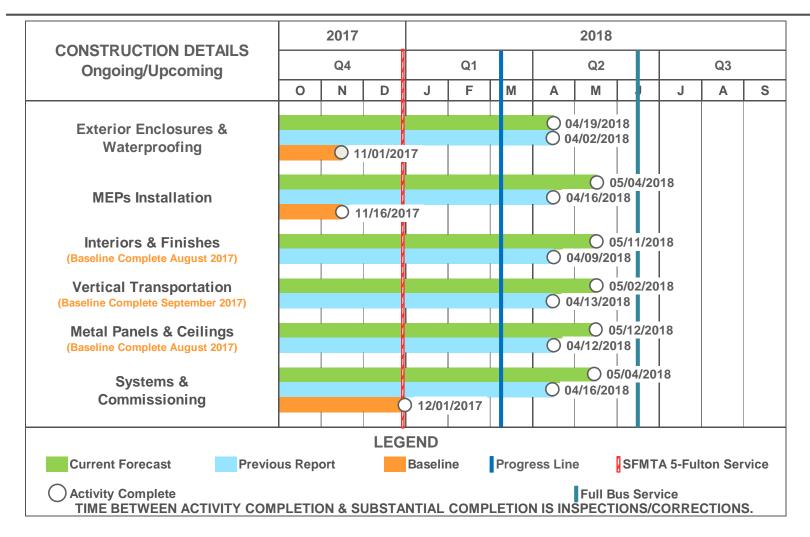
^{*} Note: Program Reserve balance of \$90.8 million assumed to include contingencies earmarked for tenant improvements and legal costs related to 301 Mission St.

Schedule





Schedule





Schedule Risk

Recent Mitigation Measures

Due to the Continued Failure to meet Electrical Milestones:

- 30 Additional Rosendin Electric Electricians mobilized for State of Completion Assessment and increased management over Fisk.
- WPCS enlisted to provide for overall management over RSC and knowledgeable management of these systems installation.
- WOJV needs to develop a revised strategy for achieving a reliable and achievable schedule that will afford TJPA to advance Operational Planning with certainty.



Schedule Risk

WOJV to provide Electrical & Systems Schedule Refresh Strategy towards:

- Developing an Accurate State of Completion Assessment.
 - Rosendin Electric Field Validation of Fisk As-Built Drawings.
 - WPCS Evaluation of Status of Systems Installation.
- Establishing a Finalized Schedule Informed by Field Assessment with Subcontractor Buy-in.
- Submit Revised Schedule and Presentation to achieve Date Certain Substantial Completion Date and a Reliable Basis for Planning of TJPA Operations.





Questions?

